Athlete Nominators Guidance

For Teachers & Coaches nominating athletes for County Under-15/Under-13 Player Development Programmes 2023-24

Thank You

Thank you for taking the time to read this document.

These guidelines provide information to assist you when making decisions for nominating athletes for County Under-15 and Under-13 Player Development Programme Screening.

Ultimately, we want the County Player Development programme's screening environment to be a positive experience for all athletes where they feel that they are able to compete favorably with other talented athletes. Those attending will always feel nervous, but we do not want them to feel out of their depth or overanxious.



England Netball Player Pathway aims to provide a countrywide network of accessible pathway programmes that are aligned to future Roses success and are able to provide high quality experiences and support that will enable all athletes to achieve their potential.

The purpose of the Player Pathway is:

To provide opportunities for players of the highest potential to learn, develop and progress into senior domestic and international netball or a future in netball

To support athletes to develop within an optimal environment for their age and stage encouraging their retention in sport



To help us achieve this vision we are developing a high-quality scouting and selection workforce that begins at grassroots with the

Athlete Nominators

These guidelines have been produced to assist you in your role as an Athlete Nominator:

- To understand the County Under-15 and Under-13 Player Development Programme & the NSL Team's Player Pathway Programmes
- To understand the role of the Athlete Nominator and understand the challenges you may face
- To understand the key qualities/characteristics of a talented netballer & recognize effective play and common errors
- To understand the advantages of using a game sense approach to assist in the identification of talented athletes
- To identify key contacts within your county where you can gain additional information



The Role of an Athlete Nominator

- To identify and nominate appropriate athletes at U13 & U15 age for the County Player Development programme(s) based on the information and guidance within this document
- To keep all information regarding individual athletes confidential
- To give athletes guidance on what to expect during the screening process
- To ensure that athletes/parents/carers are fully aware of the commitment required if athletes are successful
- To support unsuccessful athletes by remaining positive & working with them to develop areas that have been identified during the screening process. (Athletes are entitled to ask for feedback)



For details of the Athlete Nominator Pathway & how you can become a Athlete Identifier please contact your County Player Development Lead

TALENTED School/Club team

FAMILIARITY — An athlete that you see regularly in club/school environment — always works hard

BEST player in your school/club

If you nominate an athlete just for experience – will the experience be a beneficial one? Will they be able to compete favourably with the other athletes? How will they feel if they can't

Be honest & refer them to the key criteria Look at the key criteria. Are you able to match their performance with the majority of the attributes identified?



ENVIRONMENT – have you only seen the athlete in match play?

PRESSURE from Parents/Carers/Other players

Does she have a Growth Mindset? How does she respond to coaching? An academy athlete needs more than just talent.

Athlete Nominators preparing the athlete for screening

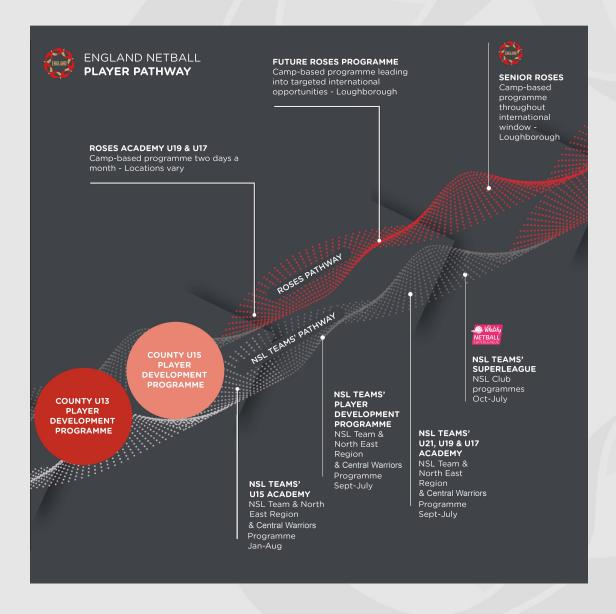
Each county will organise their screening events in line with local requirements and using the guidelines in the Selection Policy

Athletes may:

- Be given a number for identification purpose
- Take part in a warm up & cool down
- Need to provide a Size 5 netball
- Participate in Game Sense activities
- Work on a skill that is developed
- Take part in match play
- Be given a date & location for the results
- Be given information regarding requests for individual feedback



The England Netball Player Pathway



Player Pathway

- The England Netball Player Pathway is the England Netball process for developing athletes with the attributes to attain excellence.
- The grass roots of this pathway are the Under-13 and Under-15 County Player Development Programmes, which in turn feed into the NSL Team's Pathway and ultimately into the National Performance programme.
- YOU will usually be nominating athletes for the County Under-13 and Under-15 Player Development Programmes

Understanding County Player Development Programmes (PDP) What is it that you are nominating athletes for?

The Purpose of U13/U15 County PDP:

To identify, educate and develop talented athletes and support their progress to the next level of the Player Pathway

Player Development Programmes have a Player Centered approach

The emphasis is on athletes learning how to train with decision making being a pivotal element, alongside developing resilience and skills required to play netball.

More information regarding the County Player
Development Programmes can be obtained by contacting
your County Player Development Lead

What's involved for the players?

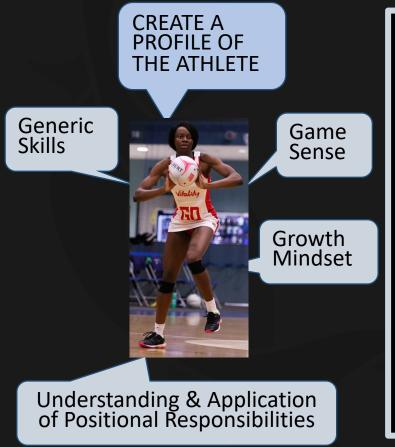
What are the expectations?

Full commitment to the programme including:

- Regular attendance
- Home training training outside player development programme sessions
- Taking responsibility for own development
- Effective time management
- Willingness to listen, learn and adapt their game
- Being a member of a netball club

Identifying a Talented Under-13/Under-15 Athlete

Use the information on the following 4 slides to create a profile of the athlete that you intend to nominate



What are we looking for?

- Generic skills
- Evidence of game sense
- An understanding and application of the positional responsibilities
- A Growth Mindset
- At Under-15 the majority of the qualities identified should be evident
- At Under-13 some of the skills may still need to be developed

Identifying a Talented Under-13/Under-15 Athlete

Generic Skills & Evidence of Game Sense

- Use of space/width/depth
- Aware of others can clear when appropriate
- Dictate space
- Quick transition

- High One handed release accurate pass
- Keeping possession

Athletes may not necessarily show all of these qualities

- Movement skills sprint/change of direction/pace/ability to move in multi directions/body angle
- Balanced footwork
- · Able to turn fully
- · Ability to go & go again re-offer

- Able to apply some defensive pressure by using stage 1 & 2. Possibly some evidence of stage 3.
- Able to win possession of the ball

Understanding and Application Of Positional - Roles & Responsibilities

Under 13s Should be aspiring to hit criteria in all areas.

Under 15s should be hitting criteria in Ball Handling & Transition Areas and aspiring to hit criteria in Effectiveness in Position area.

GS		Change direction & change of pace. Lands balanced, turns to goal but may be inconsistent in delivering correct pass accurately. Sound catching technique. May have physical capacity but limited movement skills at present.	Effectiveness in Position	Confident from a range of distances. Aiming for 80% & greater volume of shots. Is generally available when CC hit the circle edge. Strong rebound position and take in the air.	Transition	Dictates to opponent to limit her availability through the court. Shows signs of working with others in a pair or unit.
GA	Movement and Ball Handling	Change direction & change of pace. Lands balanced, turns to goal but may be inconsistent in delivering correct pass accurately. Sound catching technique. May have physical capacity but limited movement skills at present.		Confident from a range of distances. Aiming for 80%. Is generally available when CC hit the circle edge. Is generally available 1st phase on Centre Pass when required. Strong rebound position and take in the air.		Dictates to opponent to limit her availability through the court and may take intercepts. Shows signs of working with others in a pair or unit.
WA		Change direction & change of pace. Lands balanced, turns to goal but may be inconsistent in delivering correct pass accurately. Sound catching technique. May have physical capacity but limited movement skills at present.		Is generally available 1st phase on Centre Pass when required. Accurate feed and can keep possession. Generally available on circle edge		Dictates to opponent to limit her availability through the court and may take interceptions. Shows signs of working with others in a pair or unit.
С		Change direction & change of pace. Lands balanced, turns to goal but may be inconsistent in delivering correct pass accurately. Sound catching technique. May have physical capacity but limited movement skills at present.		Deliver Centre pass. Links and connects both attack defence. Accurate feed and can keep possession. Generally available on circle edge.		Shows signs of working effectively with the WD for effective 2 on 1 at the centre pass. Shows signs of working with others in a pair or unit.
WD		Change direction & change of pace. Lands balanced, turns to goal but may be inconsistent in delivering correct pass accurately. Sound catching technique. May have physical capacity but limited movement skills at present.		Puts pressure on receipt of WA on 1st phase of Centre pass—shows signs of working with WD 2on1. Dictates WA movement in the attacking third and puts pressure on feeds. Takes interceptions off opponent.		Transitions from defence to attack providing option for the initial turnover. Sets up in position to provide an option on a back line pass Shows signs of offering a reset option to maintain possession.
GD		Change direction & change of pace. Lands balanced, turns to goal but may be inconsistent in delivering correct pass accurately. Sound catching technique. May have physical capacity but limited movement skills at present.		Puts pressure on receipt of GA on 1st phase of Centre pass. Limits shot volume - Strong rebound position Takes interceptions off opponent. Challenges for rebounds Shows signs of switching with GK		Transitions from defence to attack providing option for the initial turnover. Sets up in position to provide an option on a back line pass Shows signs of offering a reset option to maintain possession.
GK		Change direction & change of pace. Lands balanced, turns to goal but may be inconsistent in delivering correct pass accurately. Sound catching technique. May have physical capacity but limited movement skills at present.		Dictates & restricts GS movement. Limits shot volume –variety of marking the shot. Takes interceptions off opponent. Challenges for rebounds. Shows signs of switching with GD		Transitions from defence to attack providing options including on the transverse line. Delivery of the back line pass with success.

Understanding and Application Of Positional Roles & Responsibilities

Athletes may not necessarily show all of these qualities

Observation Nudges

GK

Regaining possession Volume of shots



Variety of passes
Effectively getting free - where centre
pass is received



Regaining possession Volume of shots



Volume and accuracy recorded



Positioning of WA when feeding Regaining possession



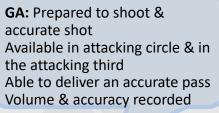
Volume and accuracy recorded

(

Variety of passes Effectively getting free

Essential Positional Criteria that Selectors are looking for

GS: Prepared to shoot & accurate shot
Available in a 1:1 situation
Able to deliver an accurate pass
Volume & accuracy
recorded









C: Deliver a
Centre pass
Link between an
attack and
defence
Maintain


possession and able to deliver an accurate pass to shot

Variety of passes Effectively getting free



WD: Effective defending at a
Centre Pass
Gain possession and win ball
Available and able to deliver an
accurate pass

Positioning of WA when feeding Regaining possession



WA: Available at a Centre Pass

Maintain possession and an accurate feed

Available at the circle edge

Variety of passes

Effectively getting free-where centre passes are received

GD: Dictate movement of GA

Gain possession / win ball

Available and able to deliver an accurate pass

Regaining possession

Volume of shots





GK: Dictate
availability of GS
Gain possession /
win ball
Available and able to
deliver an accurate
pass
Regaining possession
Volume of shots

What position/s does the athlete that you are nominating play? Check the criteria in the bubble – does she have these qualities?

The importance of a growth mindset for a performance athlete

Does the athlete that you intend to nominate have a Growth Mindset?

I have a Growth Mindset

I am willing to listen

I am determined to improve

I play other sports

I understand the importance of playing for the club

I am motivated & want to succeed

I want to learn to train

I can learn from failure

Effective Play & Common Errors

Effective Play:

- Movement into appropriate space
- Recognising when to clear/interchange not asking for every other ball
- Attacking the circle edge to feed shooters
- Ability to track opponent & see ball
- Determination to regain possession of the ball
- Appropriate release point

Common Errors:

- Following the ball not aware of others
- Turning back on ball not adjusting body angle
- Asking for the ball when defended unaware that they are defended
- Not adapting to defender doing the same thing
- Head goes down when loses possession of ball
- Do they keep passing to the same player/friends

Developing game sense activities/practices to help identify talented athletes

- What do you want to see?
- Do you need to extend/adapt/modify the activity?
- What does the player do naturally?
- Does the athlete understand the concept?
- Drip feed & overload how does the athlete react?
- Does the athlete's performance change?

What attributes do you think that you might see during these activities/practices that might confirm your decision to nominate?



- To assist in your identification of talented Under-13 and Under-15 athletes, it would be beneficial to watch this video clip https://www.youtube.com/watch?v=Mh3iPQF8KAM
- This video link shows Athletes competing in the Under-15 School Games National Finals 2021. These players will be at NSL Teams' Academy level representing their franchise.

WHAT'S NEXT?

Practice applying the selection criteria during school/club activities

Use Game Sense Activities Learn to recognise
Effective Play
& Common Errors

Practise
Observation
Skills – watch
online
clips/footage

Attend County
Under-13 and
Under-15 Player
Development
Programme
Sessions

Liaise with
County
Development
Lead

Attend
Workshops
in order to
up skill

THANK YOU

Special thanks to Chris Laundy, Linda Gaine, Maggie Jackson, Sue Collins and Tracey Stimson for support and outstanding contribution to this guidance.